Appendix M

UV Channel Interior Photographs





Photo 1: Upstream Side of Channel





Photo 2: Upstream Side of Channel. Opposite Side of Photo 1.





Photo 3: Upstream Side of Channel






Photo 4: Upstream Side of Channel. Opposite Side of Photo 3.



Report Name NEWPCC UV Upgrade






Photo 5: Upstream Side of Channel





Photo 6: Upstream Side of Channel. Opposite Side of Photo 5.

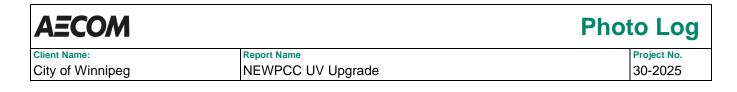
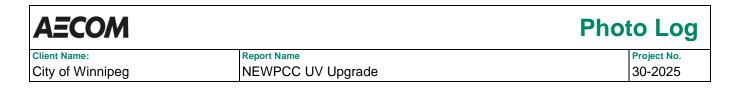




Photo 7: Mid-point of Channel, between Lamp Banks






Photo 8: Mid-point of Channel, between Lamp Banks. Opposite Side of Photo 7.