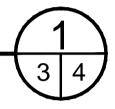
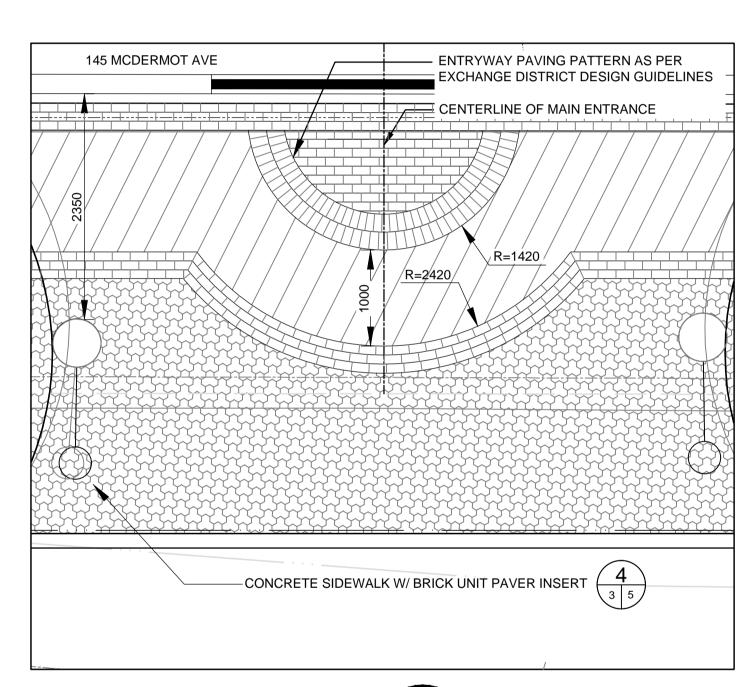
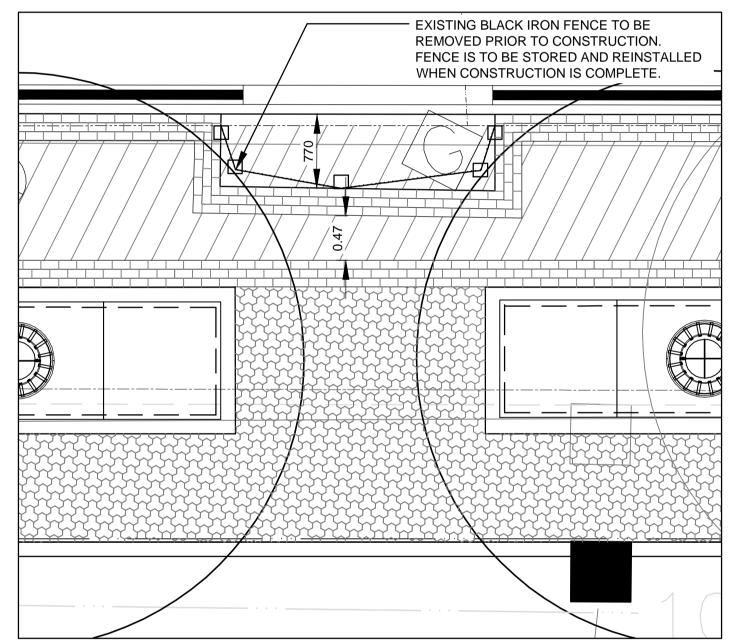
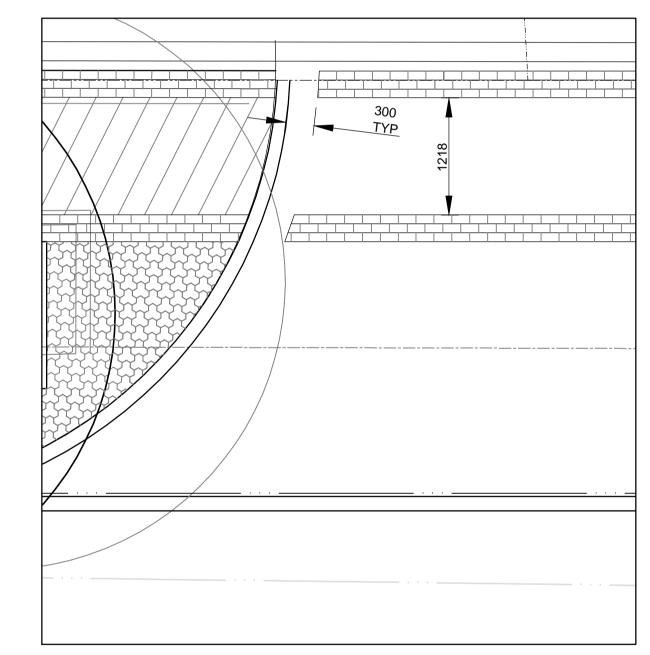


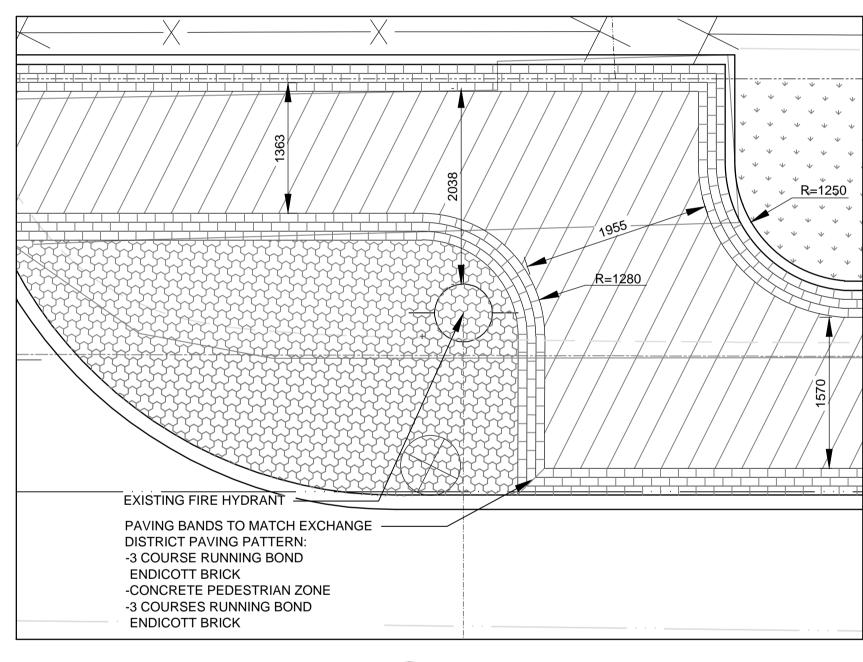
ENLARGEMENT 1









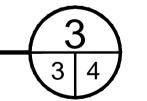


ENLARGEMENT 2

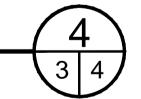


ENLARGEMENT 3

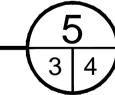
CONSTRUCTION OR REMOVALS.







ENLARGEMENT 5



GENERAL NOTES

- 1. REFER TO ENGINEER'S DRAWINGS FOR ALL GRADE INFORMATION.
- ALL DIMENSIONS SHOWN IN METRIC UNITS. NUMBERS WITH DECIMALS INDICATE METERS. WHOLE NUMBERS INDICATE MILLIMETERS.
- ALL UTILITIES ARE SHOWN AS INFORMATION ONLY. CONTRACTOR 7 TO CONFIRM LOCATION OF ALL UTILITIES ON SITE PRIOR TO CONSTRUCTION.
- 4. THE CONTRACTOR SHALL PROVIDE A QUALIFIED CREW TO LAYOUT STREETSCAPING ELEMENTS. THE CREW SHALL BE EQUIPPED WITH ALL THE NECESSARY EQUIPMENT TO PROVIDE HORIZONTAL AND VERTICAL LAYOUT IN ACCORDANCE WITH THE PLANS AND SPECIFICATIONS.
- CONTRACTOR TO STAKE LOCATION OF STITTSVILLE LIGHT STANDARDS ON SITE FOR REVIEW AND APPROVAL BY MANITOBA
- CONTRACTOR TO INSTALL CONCRETE FOUNDATIONS (INCLUDING 10. CONTRACTOR TO CONFIRM ALL DIMENSIONS ON SITE AND CONDUIT) FOR STITTSVILLE LIGHT STANDARDS USING DETAIL PROVIDED BY STRUCTURAL ENGINEER. REFER TO DETAIL ON ENGINEER'S DRAWINGS.
- MANITOBA HYDRO TO INSTALL CONDUIT, WIRING AND POWER REQUIREMENTS FOR STITTSVILLE LIGHT STANDARDS. CONDUIT AND WIRING TO BE INSTALLED FOLLOWING EXCAVATION AND REMOVALS WORK BY CONTRACTOR AND PRIOR TO PAVING WORKS BY CONTRACTOR. CONTRACTOR TO COORDINATE WITH MANITOBA HYDRO, PATRICK WACH, 992-7530
 - STITTSVILLE LIGHT STANDARDS WITH COMPACT FLUORESCENT LUMINAIRE TO BE SUPPLIED BY CITY OF WINNIPEG (127 PACIFIC AVE.) AND INSTALLED BY MANITOBA HYDRO.
- CONTRACTOR TO STAKE OUT LOCATION OF ALL WORKS FOR APPROVAL BY CONTRACT ADMINISTRATOR PRIOR TO ANY
- REPORT ANY DISCREPANCIES TO THE CONTRACT ADMINISTRATOR PRIOR TO CONSTRUCTION.
- 11. DURING CONSTRUCTION, CONTRACTOR TO PROTECT TO CITY OF WINNIPEG STANDARDS ALL EXISTING TREES, SIDEWALKS, CURBS, SOD. UTILITIES, AND PAVING TO REMAIN. AREAS DAMAGED DURING CONSTRUCTION TO BE REPAIRED TO CITY OF WINNIPEG STANDARDS AT CONTRACTOR'S COST.
- CONTRACTOR IS RESPONSIBLE FOR ALL REMOVALS AS REQUIRED TO CONSTRUCT ALL WORKS AS SHOWN ON PLANS AND DETAILS. ALL ITEMS TO BE REMOVED MUST BE DISPOSED OF LEGALLY OFF 16. REFER ALSO TO WRITTEN SPECIFICATIONS. SITE. ALL REUSABLE PAVING STONE TO BE STOCKPILED FOR REINSTALLATION. DISPOSE OF EXCESS AND UNSUITABLE
- 13. CONTRACTOR TO SUPPLY AND INSTALL SQUARE CONCRETE COLLARS FOR ALL SURFACE UTILITIES IN SIDEWALK. WHERE COLLAR EXTENDS INTO PAVING BANDS CONTRACTOR TO ENSURE
- 14. CONTRACTOR TO REPAIR ALL ON AND OFF SITE SODDED AREAS, SHRUB BEDS. TREES. CONCRETE, ROAD PAVING AND CURBS ETC., DAMAGED DURING CONSTRUCTION TO CONTRACT ADMINISTRATOR'S SATISFACTION AND TO THE CITY OF WINNIPEG STANDARDS AT HIS/HER OWN COST.
- 15. ALL WORK TO BE DONE IN ACCORDANCE WITH CITY OF WINNIPEG STANDARD CONSTRUCTION SPECIFICATIONS UNLESS OTHERWISE

CONFIRMATION OF EXISTENCE AND EXACT LOCATION OF ALL SERVICES MUST BE

OBTAINED FROM THE INDIVIDUAL UTILITIES

BEFORE PROCEEDING WITH CONSTRUCTION.

17. CONSTRUCTION ACCESS TO BE LIMITED TO THE ROUTES

BASINS, FIRE HYDRANT, CURB STOPS, ETC

- SPECIFIED ON SITE BY CONTRACT ADMINISTRATOR. CONCRETE EXTENDS TO NEAREST LINE OF PAVER OR BRICK. 18. CONTRACTOR TO ADJUST GRADES OF ALL SERVICES WITHIN LIMIT OF WORK AS REQUIRED INCLUDING ALL MANHOLES, CATCH
 - 19. REMOVAL OF STREET SIGNAGE BY TRAFFIC SERVICES AS REQUIRED. CONTRACTOR TO INSTALL SIGN POST CLAMPS SUPPLIED BY TRAFFIC SERVICES IN LOCATIONS INDICATED BY TRAFFIC SERVICES. CONTACT: GREG SKINNER 794-4294



WARNING


IF POWER EQUIPMENT OR EXPLOSIVES ARE TO BE USED FOR EXCAVATION ON THIS PROJECT THE CONTRACTOR) NOTIFY THE GAS COMPANY OF THE PROPOSED LOCATION EXCAVATION.) TAKE PRECAUTION TO AVOID DAMAGE TO GAS COMPANY IŃSTALLATIONS. SEE PROVINCIAL REGULATION 140/92 FOR DETAILS

APEGM Certificate of Authorization Stantec Consulting Ltd. No. 1301 Date:

1 <u>50_WM</u>	WATERMAIN	150 WM		HYDRO		150 WM	WATERMAIN	150 WM
- \(-	HYDRANT	+	· · ·	M.T.S.	—··—	_±_,_X_	HYDRANT, VALVE	<u>+</u> , <u>x</u>
\otimes	VALVE	⊗		CONCRETE		300 LDS	LAND DRAINAGE SEWER	300 LDS
300_LDS	LAND DRAINAGE SEWER	300 LDS		SOD		250 <u>WW</u> S	WASTE WATER SEWER	250 WWS
<u>250 WWS</u>	WASTE WATER SEWER	250 WWS		SIDEWALK	************	×	Q PROFILE	
0	MANHOLE	•	_	PROPERTY LINE		•	NORTH OR WEST GUTTER	
	CATCH BASIN		+	SURVEY BAR	-	\odot	SOUTH OR EAST GUTTER	
∇	CURB INLET	▼	$-\!\!\!\!-\!\!\!\!\!-\!$	DITCH	→	\Diamond	NORTH OR WEST PL	
	JUNCTIONS		(31.334)	ELEVATION	(32.231)	\odot	SOUTH OR EAST PL	
	CULVERT			SIDEWALK RAMP		\triangle	NORTH OR WEST DITCH	
	GAS					$\overline{\lor}$	SOUTH OR EAST DITCH	
EXISTING	LEGEND-PLAN	PROPOSED	EXISTING	LEGEND-PLAN	PROPOSED	EXISTING	LEGEND-PROFILE	PROPOSED

LOCATION APPROVED UNDERGROUND STRUCTURES	B.M. ELEV.		
STABLICOTOR STRUCTURES			
SUPV. U/G STRUCTURES DATE			
COMMITTEE			
NOTF:			
LOCATION OF UNDERGROUND STRUCTURES AS			
SHOWN ARE BASED ON THE BEST INFORMATION AVAILABLE BUT NO GUARANTEE IS GIVEN			
THAT ALL EXISTING UTILITIES ARE SHOWN OR THAT THE GIVEN LOCATIONS ARE EXACT.			

ELE					Stante	c Consulti	ng Ltd.	
				Stantec	905 Waverley Street, Winnipeg, Manitoba Tel 204-489-5900 Fax 204-453-9012			
				DESIGNED BY	MD/SR	CHECKED BY	JW/SR	
				DRAWN BY	MD/JW	APPROVED BY	SR	
0	ISSUE FOR TENDER	10.08.19	MRG	HOR. SCALE: VERTICAL:	1:300 N/A	RELEASED FOR CONSTRUCTION:		
NO.	REVISIONS	DATE	BY	DATE 10.07.1	9	DATE		



CONSULTANT DRAWING NO.

0	THE CITY
	PUBLIC WORKS DEPARTME
Vinnipeg	ENGINEERING DIVISION

BANNATYNE / MCDERMOT RORIE STREET TO WATERFRONT DRIVE MATCHLINE B-B TO SHIP ST & ENLARGEMENTS BIKE BOULEVARD

	4	-		5	
				NUMB xxx.d	
CITY	DRA'	WING	NUM	BER	
W	/ - [38	O -	- () 4	1

OF WINNIPEG